



The new OS 385 is the flagship model of the Pursuit fleet of premium offshore boats. Measuring just under 40 feet in length, this vessel has all the comforts of home plus a 360-degree water view!




The 385 combines the performance, seaworthiness and fishability of the world's top inboard convertible and express offerings with the luxury interior appointments of most comfortable cruisers.

The fully integrated hardtop and windshield are engineered to support an optional factory built tower with combination cushioned seating/leaning post. The tower option comes complete with a fiberglass top and console with controls and matching Yamaha command link plus gauges.

Dependable Yamaha[®] outboards on the transom not only increase her overall performance but also open up valuable space for additional storage and accommodations. Its sleek, express style with a 13-foot beam results in an expansive cockpit and roomy interior below decks.

Structural and sound deadening insulation materials matched to proprietary stringer and assembly processes result in one of the quietest cabin environments in the market. Every inch of this boat exudes yacht caliber fit and finish, from its beefy grab rails, to its bow thruster, to its Corian[®]-countered gourmet kitchen — complete with a two-burner glass stovetop, microwave, 7.5



cubic-foot stainless steel refrigerator/freezer and fiberglass sink with hot and cold pressurized water.

If you've been yearning for outstanding performance and yacht class design, without the constant maintenance and expense, the OS 385 is the answer to your dreams. Below decks, light-colored interior woods, exquisite fabrics and strategically located ports make the interior spacious, stylish and inviting. Forward of the galley, the convertible dinette seats you and your guests for a comfortable dinner at the custom wood table. Amidships you'll find a double berth that can accommodate two adults, complete with a convenient settee with sitting headroom and reading lights. The head features a separate stand-alone shower compartment finished in a frosted smoked green acrylic.



*Net tank capacity. The usable fuel capacity will be affected by several factors, including EPA-required fuel system components, temperature and loading of the boat. These factors will reduce the usable fuel capacity by approximately 10%. **Range based on 90% of total fuel capacity.

SPECIFICATIONS

L.O.A. w/Pulpit 39' 5" (12.04 m) Beam Hull Draft (motors up) (motors down) Clearance w/Hardtop (from waterline) Approx. Dry Weight (triple 350 engines) *Fuel Capacity Fresh Water Capacity Holding Tank Capacity Livewell Capacity Fishbox Capacity Max. Horsepower Sleeping Capacity Deadrise 18°

13' 0" (4 m) 25" (0.63 m) 42" (1.06 m) 10' 10" (3.30 m) 18,915 lbs (8,579 kg) 370 U.S. gallons (1,401 L) 65 U.S. gallons (246 L) 18 U.S. gallons (68 L) 50 U.S. gallons (189 L) 2 @ 68 U.S. gal (2 @ 257 L) 1050 hp (782.98 kw) 5



Top Speed 54.1 MPH

Cruise Speed 34.4 MPH at 4000 RPM Consumption 37.9 GPH (0.91 MPG) **Range 288 Miles





YAMAHA With unmatched inner strength and efficiency, combined with reliability and precision performance, Yamaha engines will give you an exceptional ride and efficient fuel consumption.



STANDARD EQUIPMENT

HULL, DECK & COCKPIT

- Pursuit[®] Protection Plan:
- 5-year hull/deck structural warranty 5-year blister-free warranty 2-year limited warranty
- Infused fiberglass windshield with tempered safety glass and forward electrically actuated ventilating center window
- Custom non-skid deck, cockpit surface and gunwale boards
- Self-draining cockpit with scupper drains
- One-piece welded, 316L stainless steel forward grab rail
- High density PVC rubrail with stainless steel insert
- Reinforced infused FRP one-piece stringer grid with bilge water management
- Molded-in fiberglass bow pulpit with 316L stainless steel bow roller and 10" mooring cleat, skid plate and chain binder
- Anchor windlass with switch at helm and remote switch at anchor locker with overboard drain and fresh and raw water washdown
- Two (2) 17" x 17" fwd hatches with adjuster and framed slide screens
- Acrylic transom door with 316L stainless steel hardware
- Six (6) 316L stainless steel 10" mooring cleats
- Full cockpit breathable coarning bolsters with dry-fast foam
- Four (4) stainless steel portlights with screens
- Port, starboard and center pantographic windshield wipers with fresh water washer system
- · Helm seat with fold-up armrests and flip-up bolster

Comment

- Custom molded cockpit entertainment center with fiberglass sink, folding hot and cold water faucet, and cutting board with storage below
- · 240 v cockpit grill with fiberglass cover
- Stbd. side 64 quart refrigerator/freezer with digitally controlled thermostat and overboard drain
- Portside bridge-deck "L" shaped lounge with padded backrest
- Tackle/storage cabinet in aft side of L-shaped lounge
- Acrylic sliding companionway door with lock/keeper, sliding screen
- Interior and exterior hardtop handrails
- Hardtop with spreader lights, six (6) LED courtesy lights, four (4) frame mounted rod holders, four (4) recessed speakers, two (2) acrylic hatches and canvas storage pouches for PFD's
- Two (2) Forward facing aft fold-down seats
- · Seven (7) drink holders
- Port and starboard 18" stainless steel transom grabrails
- · Poly footrest with nonskid pattern
- · Dockside fresh water inlet
- · Cockpit freshwater shower (hot and cold)
- 240 v cockpit A/C with reverse-cycle heat 16,000 BTU

COMFORT & INTERIOR

- · Solid Khaya floor
- · Fiberglass interior headliner
- Convertible V-berth lounge with drawer and storage beneath
- Starboard side hanging locker, cedar lined
- 3-switch panel with 8 overhead LED lights and 4 accent lights


- Dinette base accent lighting and V-berth step lighting
- Polk stereo with bluetooth streaming, JL audio speakers (6), subwoofer and JL audio amplifier
- 110 v outlet, GFI protected
- Khaya table with powered adjustable pedestal
- Fwd dinette seating area, converts to V-berth with storage underneath
- Mid-berth with one (1) adjustable reading light
- Mid-berth settee
- 32" flat screen TV with DVD player
- TV antenna
- TV inlet and cabin outlets
- 11 gallon 220 v stainless steel water heater

GALLEY

- Corian[®] galley top with storage cabinets overhead and drawers under sink area
- · Fiberglass sink with hot/cold mixing valve faucet
- · Covered trash storage bin with removable container
- Kenyon 2-burner glass cooktop
- 110 v microwave
- 7.5 cu. ft. refrigerator/freezer
- · Galley storage cabinets
- · Storage cabinet for plates, cups and utensils
- 110 v outlet, GFI protected

Commonia.	
Dealer:	Customer Name:
Date Ordered:	Customer Phone:
Ordered By:	Date Required:





OPTIONAL Interior Arrangement

HEAD

- Vacu-Flush head with 18 gallon holding tank
- Fiberglass head/shower with sump pump and molded-in fiberglass shower seat
- Acrylic shower door with stainless steel stanchion
- Designer sink with pressurized hot/cold faucet
- \bullet Corian $^{\circledast}$ vanity top with vanity mirror and storage underneath
- 18" towel bar
- · Framed head door with full length mirror
- 110 v outlet, GFI protected

FISHING

- · Four (4) stainless steel rod holders in gunwale
- 300 quart insulated fiberglass refrigerator/freezer transom fishbox with digitally controlled thermostat and overboard drain
- Lighted Oceana blue 50 gallon circulating livewell
 with bottom drain plug
- Two (2) in-deck, insulated fish boxes, port and stbd, 68 gallon each with pump and overboard discharge
- Aluminum reinforcement plates and wiring for downrigger installation; aft gunwale, port and starboard
- · Raw water outlet with speed tap hose and sprayer

OPTIONAL EQUIPMENT

BOAT w/ENGINES

- □ Yamaha[®] triple 300 (with command link plus)
- □ Yamaha[®] triple 350 (with command link plus)

MECHANICAL SYSTEMS

- Yamaha[®] Helm Master control system
- Yamaha[®] Helm Master control system upper station (must order for lower station also)
- □ 4 Underwater LED lights (Blue/White combo)
- ACR remote control spotlight on hardtop
- Spare props for F350 (twin)
- □ 50 foot/50 amp shore power cord



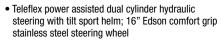
- Three (3) cabin rod holders
- Six (6) enclosed lockable gunwale storage
- · Reinforcement for fighting chair

INSTRUMENTATION, EQUIPMENT & SAFETY

- Pursuit custom master circuit breaker switch panel for 12 v and 110 v
- Yamaha[®] Command Link Plus instruments
- Boarding ladder, 316L stainless steel telescoping with fiberglass hatch
- 50 amp 240 v/60 Hz dockside power with 25' cord and adapter
- One (1) 20 amp battery charger for engine starting batteries
- One (1) 40 amp battery charger for house, electronics, and bow thruster batteries
- Seven (7) battery system with batteries, trays, and switches
- 5.4 hp Bow Thruster
- 240 v A/C with reverse-cycle heat 16,000 BTU
- Panda® 8.0 kw diesel generator
- 25 gallon diesel fuel tank
- COLOR SELECTIONS
- Pursuit Titanium hull
- Pursuit Cashmere hull
- Pursuit Flag Blue hull
- Pursuit Stars and Stripes Blue hull
- Boot stripe color navy/navy, black/black, red/red artic white/quartz grey, platinum/platinum
- Boot stripe color artic white/sand castle (only available with Cashmere hull color)
- Helm color Titanium standard (cashmere, flag blue, stars and stripes)
- Interior color package and accent (Sky - standard, Enticement - optional)
- Sunbrella[®] canvas color (black, tweed, cadet grey or navy blue)

DELUXE/COMFORT GROUP

- □ Forward deck lounge cushions w/grab rails
- Forward grab rails with track
- Optional interior arrangement
- Teak flooring (upper cockpit)



- Deluxe Ritchie® compass
- Cabin and mid-berth CO detectors
- · Independent windshield/wiper washer controls
- Pursuit custom master 12 v and 110 v interior MDP switch panel
- 12 KVA Isolation Transformer
- Fresh water tank 65 gallons
- Fuel tanks Total 370 gallons
- Four (4) 12 v receptacle; 2 helm, 2 cabin
- Three (3) fire extinguishers
- LED cockpit courtesy lights (7)
- Twin horn, fwd facing
- Three (3) bilge pumps; 2 1500, 1- 1100 forward
- · Recessed Lenco® electronic trim tabs with indicator
- Certification/standard compliance: ABYC, USCG, CE, Transport Canada
- High water alarm with audible indicator

SPORTFISH GROUP

- Transom rod holders (6)
- Rupp[®] Revolution Top Gun outriggers with telescoping poles and outrigger kits
- Rupp[®] Tournament Outriggers (with tower option only)
- Tower (land delivery, Pursuit employee will assist with installation)
- Tower (water delivery, fully installed)

WEATHER GROUP

- Upgraded canvas Stamoid[®] (white)
- Instrumentation cover
- Engine covers
- Shipping cradle

Effective date: JULY 7, 2014 Cancels and supersedes all other price sheets.





VISIT YOUR FACTORY AUTHORIZED PURSUIT DEALER TODAY TO MAKE THOSE DREAMS REALITY.

Pursuit reserves the right to change boat specifications, equipment, color schemes, and pricing, and/or discontinue models at any time without notice or obligation. Some of the boats shown include optional or dealer-installed equipment. Please see your local dealer for more information.

Pursuit Boats | 3901 St. Lucie Blvd | Fort Pierce, Florida 34946 | 800.947.8778



stay informed